

GARAGE STORAGE CABINETS (MODULAR SYSTEMS)

(Configuration will be dependant upon the items purchased)

ASSEMBLY INSTRUCTIONS

ORIGINAL INSTRUCTIONS

GC1118 - ISS 1

INTRODUCTION

Thank you for purchasing these CLARKE garage storage cabinets. Before attempting to use this product, please read this manual thoroughly and follow the instructions carefully. In doing so you will ensure the safety of yourself and that of others around you, and you can look forward to your purchase giving you long and satisfactory service.

SAFETY WARNINGS



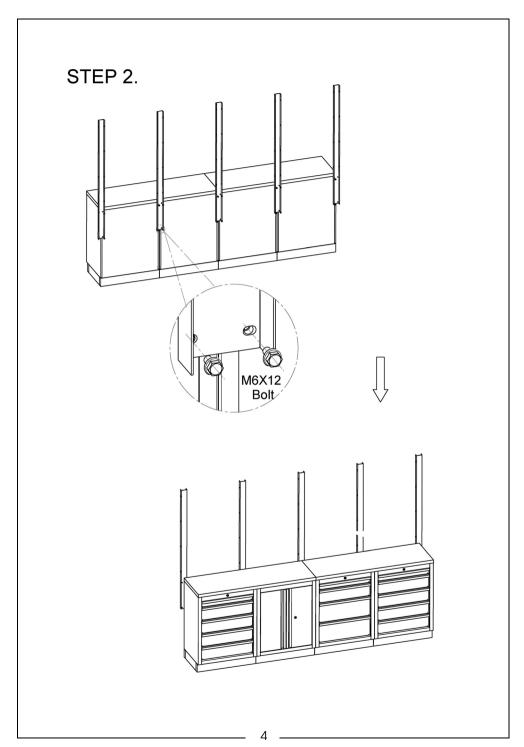
WARNING: READ ALL SAFETY INSTRUCTIONS TO REDUCE THE RISK OF INJURY. RETAIN THESE INSTRUCTIONS FOR FUTURE REFERENCE.

- 1. Ensure Health & Safety, local authority, and general workshop practice regulations are adhered to when using this storage system.
- 2. Locate in a suitable work area.
- 3. Keep the work area clean, uncluttered & ensure there is adequate lighting.
- 4. Use storage on level and solid ground, preferably concrete.
- 5. Keep the storage system clean and tidy in accordance with good workshop practice.
- 6. Keep children and unauthorised persons away from the work area.
- 7. DO NOT use the storage system for any purpose other than that for which it is designed.
- 8. DO NOT use the storage system outdoors.
- 9. DO NOT place the storage system in a damp or wet location or an area where there is condensation.
- 10. DO NOT move the storage system when there are items placed inside.
- 11. DO NOT step on the shelves.
- 12. DO NOT overload the storage system.

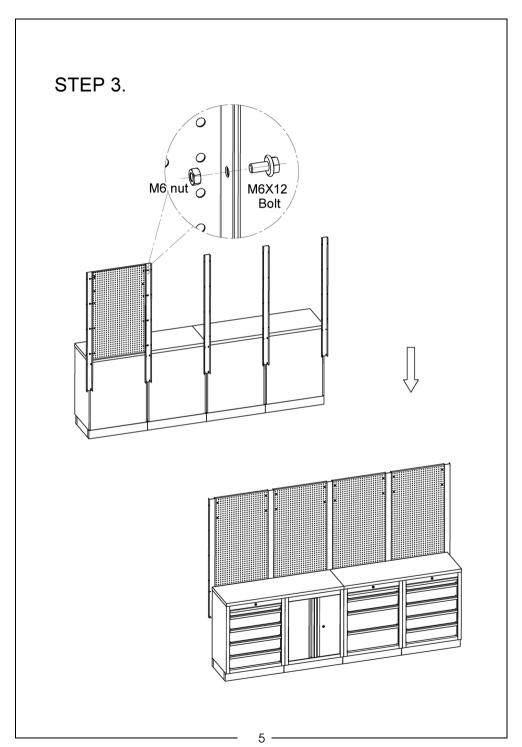
ASSEMBLY INSTRUCTIONS

- 1. Place all parts in a clear area and arrange them on the ground in front of you. Check for completeness and for any transport damage
- 2. Remove all packaging materials and place them back in the box. Do not dispose of the packaging materials until assembly is complete.
- 3. Erect your cabinets and worktop assembly on a level surface.

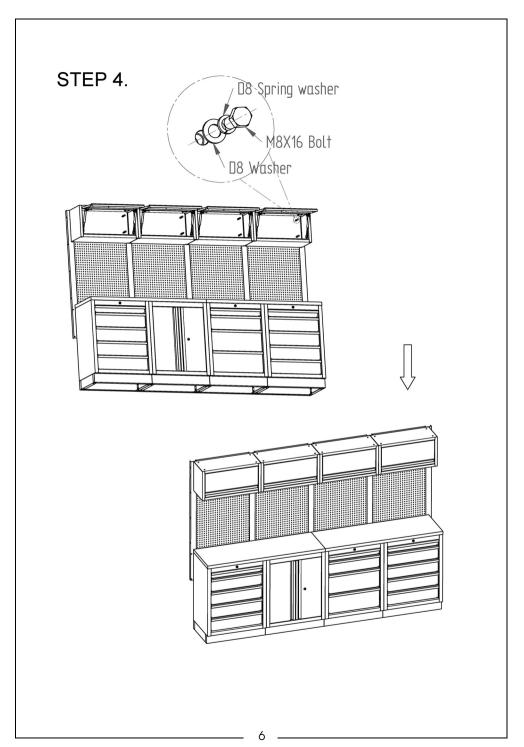
ASSEMBLY STEP 1. M6X12 Bolt

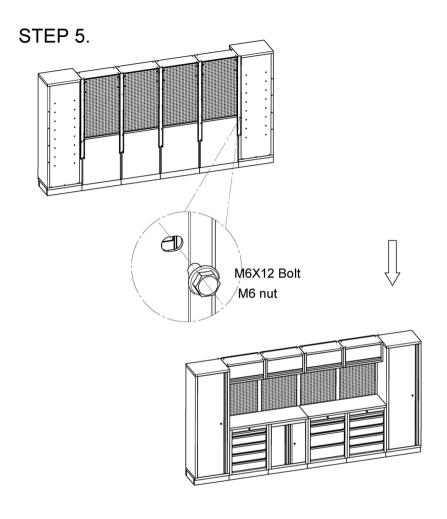


Parts & Service: 020 8988 7400 / E-mail: Parts@clarkeinternational.com or Service@clarkeinternational.com



Parts & Service: 020 8988 7400 / E-mail: Parts@clarkeinternational.com or Service@clarkeinternational.com





GUARANTEE

This product is guaranteed against faulty manufacture for a period of 12 months from the date of purchase. Please keep your receipt which will be required as proof of purchase. This guarantee is invalid if the product is found to have been abused or tampered with in any way, or not used for the purpose for which it was intended. Faulty goods should be returned to their place of purchase, no product can be returned to us without prior permission. This guarantee does not effect your statutory rights.



PARTS & SERVICE: 0208 988 7400

E-mail: Parts @ clarke in ternational.com or Service @ clarke in ternational.com

SALES: UK 01992 565333 or Export 00 44 (0)1992 565335

CIAPEC INTERNATIONAL Hemnall Street, Epping, Essex CM16 4LG www.clarkeinternational.com